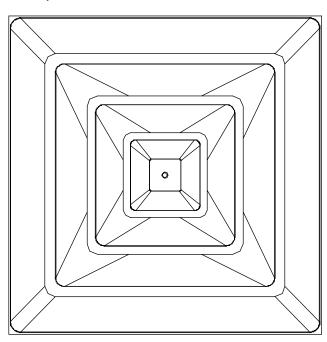
SUBMITTAL DRAWING

- Steel (1300) or Aluminum (A1300) construction
- Frame SF (surface mount) includes an aluminum mounting frame
- · Standard finish is white
- Two earthquake tabs are standard on all frame styles
- Core is non-removable

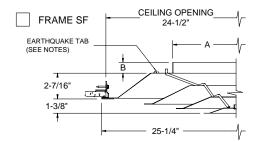
- Optional round damper to be ordered separately
- Damper is adjustable through hole in center cone

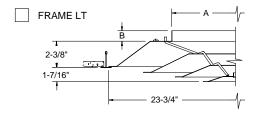
Face View

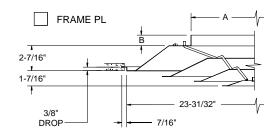
See specific frame details for dimensions

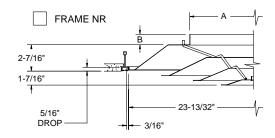


| NOMINAL NECK SIZE | SERIES 1300 STEEL & ALUMINUM A | SERIES 1300 STEEL B | SERIES A1300 ALUMINUM B |
|-------------------------|---|---------------------------|-------------------------------|
| 6 | 5 7/8" | 1" | 1 1/2" |
| 8 | 7 7/8" | 1" | 1 1/2" |
| 10 | 9 7/8" | 1 1/2" | 1 1/2" |
| 12 | 11 7/8" | 1 1/2" | 1 1/2" |
| 14 | 13 7/8" | 1 1/2" | 1 1/2" |
| 15 | 14 7/8" | 1 1/2" | 1 1/2" |









Dimensions are in inches, Product information subject to change without notice

| PROJECT: | SUBMITTED BY: | DATE: 7-15-00 | SD-1425.1 |
|-------------|------------------------|---------------|-----------|
| ARCHITECT: | 1300 & A1300 Series | | |
| ENGINEER: | Fixed Pattern Diffuser | | |
| CONTRACTOR: | | w/Round Ned | |
| LOCATION: | | 24 x 24 modu | |