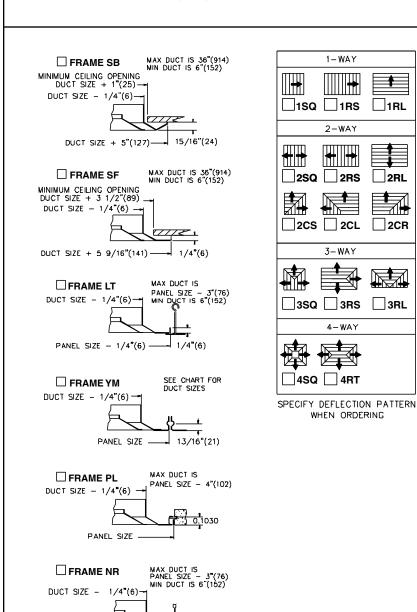
Tuttle & Bailey.

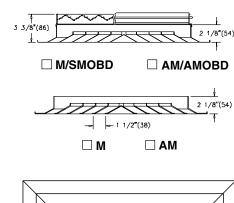
SUBMITTAL DRAWING

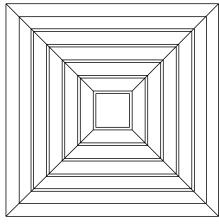
- · Removable core
- 1, 2, 3, or 4-way deflection pattern available (specify when ordering)
- Model M: Steel construction
- Model AM: Aluminum construction
- Neck sizes available in 3 increments only
- Optional opposed blade damper SMOBD (steel) & AMOBD (aluminum) are shipped loose and field mounted
- Standard finish is white (WH)



T 11/32"(9)

PANEL SIZE - 3/4"(19)





FACE VIEW

Frame SF 4-way deflection pattern shown

Dimensions are in inches. Product information subject to change without notice.

Steel effective 12/18/00 Aluminum effective 3/12/01

PROJECT:	SUBMITTED BY:	DATE:	SD - 1788
ARCHITECT:		M-Series	
ENGINEER:		Fixed Pattern Square/Rectangular Neck	
CONTRACTOR:			
LOCATION:		Steel and Alumin	